Call Toll Free: 1-614-948-7333

Attachment removal and replacement Guide



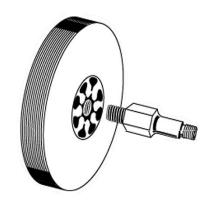
Knowledge, Integrity, Outstanding Service



Attachment removal and replacement

To replace any Pentagon Elite® attachment:

- Recommended Tools:
 - 1) Utility or Olfa knife
 - 2) Multi speed drill (500-4000) RPM
 - 3) 4" Glue and pin-stripe eraser wheel
 - 4) General Purpose adhesive remover
 - 5) Rubbing alcohol (70 % or 90 %)
 - 6) Lint free Cleaning Rags
 - 7) Plastic chisel and scrapers
- Start to separate the Film side from the frame side of the Attachment, cut the Flexible membrane (center) of the attachment for the full length.
- Use a plastic chisel or rigid plastic scraper to peel one or two inches of the attachment from the frame cutting through the tape.
- Hold the end of the attachment(use pliers if necessary) and pull it out. The tape will shear at the core and tape residue will be left on the frame.
- Using the drill and the 4" eraser disc start removing the adhesive residue line(s) by applying pressure while operating the apparatus. The wheel must rotate clockwise and be applied to the tape from right to left. Or, the wheel must be rotating into the tape to remove it without smearing.
- Start with 500 rpm, then adjust the Drill speed to best fit the removal but never higher than 2000 rpm optimal speed.
- After the residue is removed, Clean the frame using the general purpose adhesive remover and the lint free rags.
- Use the rubbing alcohol and lint free rags to clean and polish the frame.
- Now you are ready to install new attachment. Follow the attachment installation instructions.



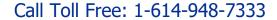
Pin Stripe Eraser Wheel and mandrel



Pin Stripe Eraser Wheel Operation

Disclaimer:

This guide was developed to remove the tape residue quickly and efficiently without using chemicals in the process. This is only a guide and Pentagon Protection US does not assume any liability for implementation.





Recommended Tools

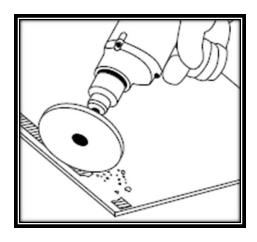


3M[™] Stripe-Off Wheel (Part Nos. 07498 or 07499)



Generic Pin stripe eraser





Electrical, cordless or pneumatic multi speed Drill